

Your Expert Partner for Human Machine Interfaces

## Indicator 19 mm

82-5151.0124

Distribution by Mouser







https://mouser.eao.com/p/82-5151.0124

### Your product:



# 82-5151.0124 Indicator 19 mm

#### FRONT

Front dimension:	Ø 22 mm
Front form:	Round
Front bezel material:	Stainless steel
Front bezel shape:	Flush

#### MOUNTING

Mounting cut-out:	Ø 19 mm
Mounting type:	Panel mounting

#### **OPERATING-/INDICATION PART**

Lens colour:	Silver
Lens material:	Stainless steel
Lens illumination:	Illuminated
Lens shape:	Flush
Lens optics:	opaque
Illumination colour:	Blue
Shape of illumination:	Ring

#### **ELECTRICAL CHARACTERISTICS**

Switching voltage and switching

current:

according to UL 508 (Silver contacts)	
cos <b>q</b> 0,75 0,8	
Voltage	Current
120 VAC	5 A
240 VAC	3 A
24 VAC	1 A

according to IEC 60947-5-1 (Silver co Service categorie AC-15 Voltage 24 VAC 35 VAC 220 VAC Switch rating DC service categorie DC Voltage 24 VDC 35 VDC 110 VDC 220 VDC		Current 1 A 1 A (M12 version) 1 A 0.5 A Current 0.7 A 0.5 A (M12 version) 0.2 A 0.1 A
Operating voltage:	24 V AC/DC	
Operation current:	7 mA	
Rated Operational Voltage Ue:	250 VAC	
Rated insulation voltage Ui:	250 V	
Electrical lifetime:	50 000 cycles of operation	
Electric strength:	1500 VAC, 50 Hz 1 minute between life terminals and ground	
Pollution degree:	2, according to EN IEC 60947-1	
Thermal current Ith:	5 A	

#### **MECHANICAL CHARACTERISTICS**

Terminal:	Soldering terminal, 2.8 x 0.5 mm
Tightening torque:	0.5 0.6 Nm
Weight:	0.018 kg

#### AMBIENT CONDITION

IP front protection:	IP65, IP67
Operating temperature:	– 30 °C + 70 °C
Storage temperature:	– 40 °C + 80 °C
Shock resistance:	Max. 500 m / s² as per IEC 60068-2-27
Vibration resistance:	10 500 Hz, amplitude 1.5 mm p-p according to IEC 60068-2-6
Climate resistance:	Damp heat, 21 days according to IEC 60512-11

#### CERTIFICATE

Approbations:	CB, CCC, C UL, UL
REACH:	REACH compliant

#### RoHS compliant

#### OTHER

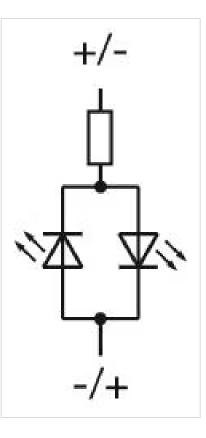
Short Description:

Kind of illlumination:

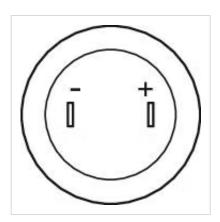
#### Wiring diagrams:

Indicator 19 mm, 24 V AC/DC, Soldering terminal, 2.8  $\times$  0.5 mm, Round, Stainless steel, Blue, Silver

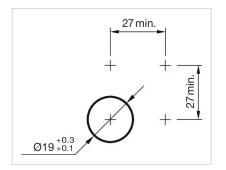
Single-LED



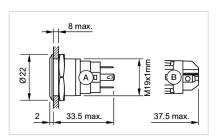
**Component layouts:** 



Mounting cut-outs:



#### Dimension drawings:



A = Solder terminal B = Screw terminal